# Post-School Outcomes for School Year Exiters 2014-2015

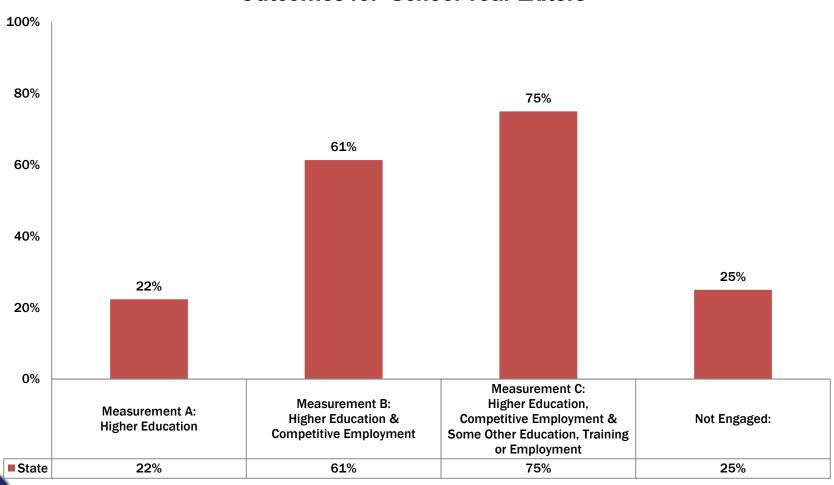


State of Arizona 2016 PSO Survey

Jay Johnson
Education Program Specialist
PSO Initiatives

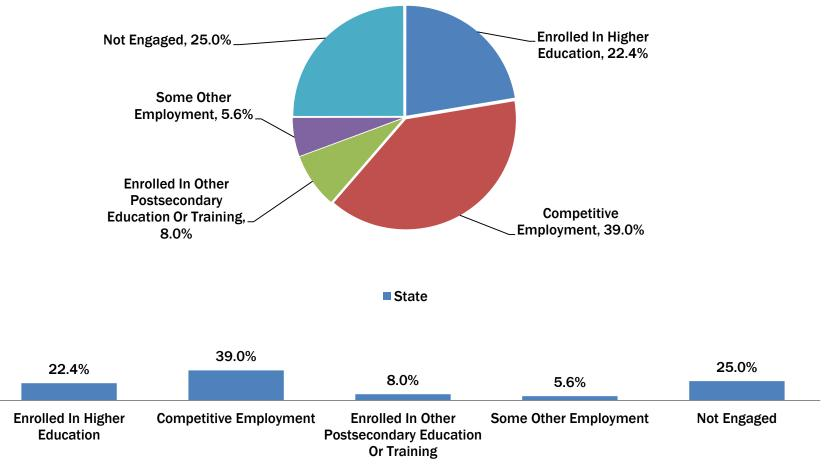
# Measurements A, B & C

## Arizona IDEA Part B SPP/APR Indicator #14: Post-School Outcomes for School Year Exiters



# **Engagement Rates**

State Engagement Rates: 6332 responded for a 75.30% response rate.





### Response Rate / Representativeness

	Arizona (2014-2015)					
Eligible for survey	8409					
Respondents	6332					
Response Rate	75.30%					
	Represented	<b>Under-represented</b>	Over-represented			
Gender (Female)	X					
Ethnicity (Minority)	X					
Limited English Proficiency	X					
Exit Reason (Dropout)		X				
	Represented	<b>Under-represented</b>	Over-represented			
Specific Learning Disability	X					
Emotional Disturbance	X					
Intellectual Disability	X					
All Other Disabilities	Х					



### Response Rate / Representativeness

A -	2042	0.04	4 DCO
Arizona	Z013:	-ZOT	4 PSO

#### Response Rate by Demographic

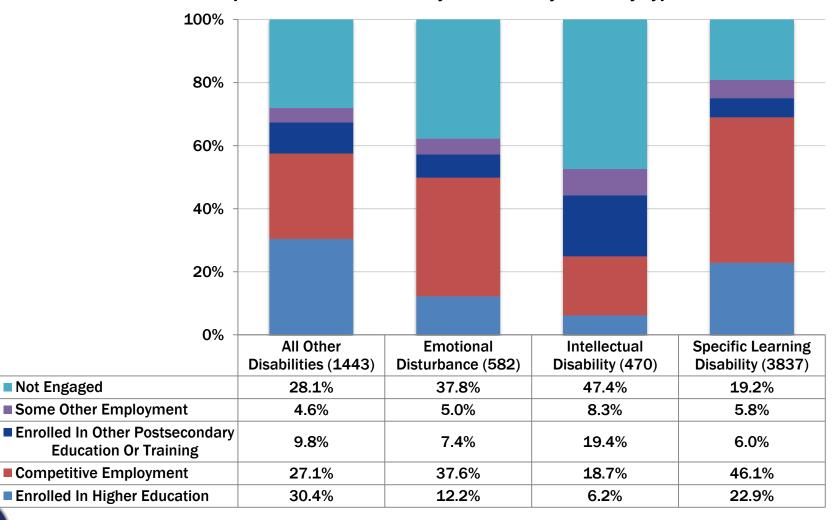
	Overall		Disability	Category	•	Gender	Ethnicity		Exit
		LD	ED	ID	AO	Female	Minority	LEP	Dropout
Target Leaver Totals	8409	5142	880	592	1795	2926	1579	117	1914
Response Totals	6332	3837	582	470	1443	2170	1157	86	1098
Response Rate	75.30%	74.62%	66.14%	79.39%	80.39%	74.16%	73.27%	73.50%	57.37%

### Representativeness

			Disability	Category	•	Gender Ethnicity			Exit
		LD	ED	ID	AO	Female	Minority	LEP	Dropout
	Target Leaver Representation	61.15%	10.46%	7.04%	21.35%	34.80%	18.78%	1.39%	22.76%
	Respondent Representation	60.60%	9.19%	7.42%	22.79%	34.27%	18.27%	1.36%	17.34%
CNA	Difference	-0.55%	-1.27%	0.38%	1.44%	-0.53%	-0.51%	-0.03%	-5.42%

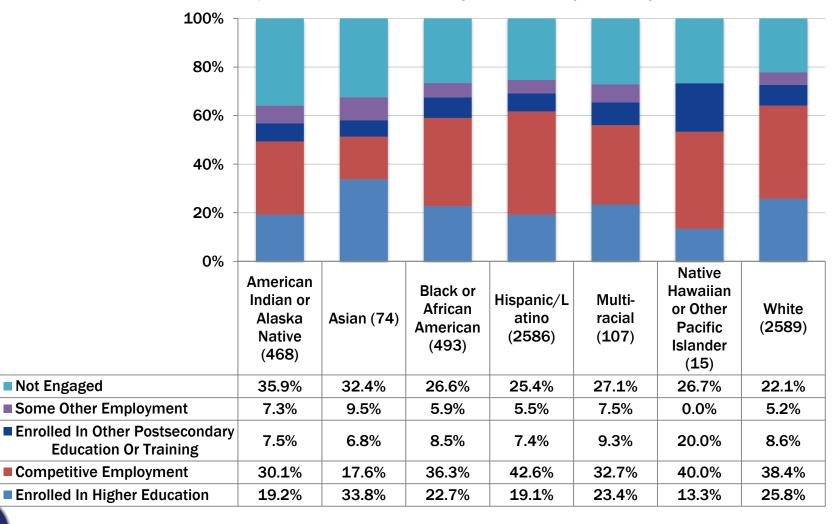
# **Disability Data**

#### **Arizona Respondents' Post-Secondary Outcomes by Disability Type**



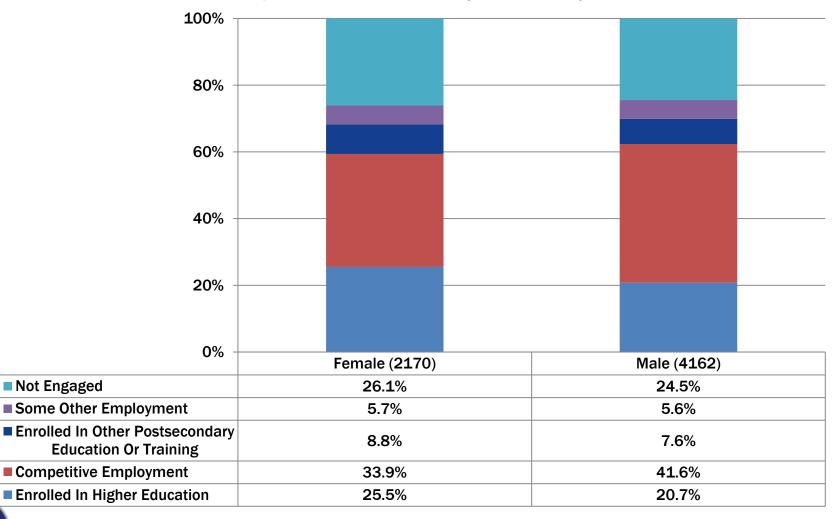
# **Ethnicity Data**

#### **Arizona Respondents' Post-Secondary Outcomes by Ethnicity**



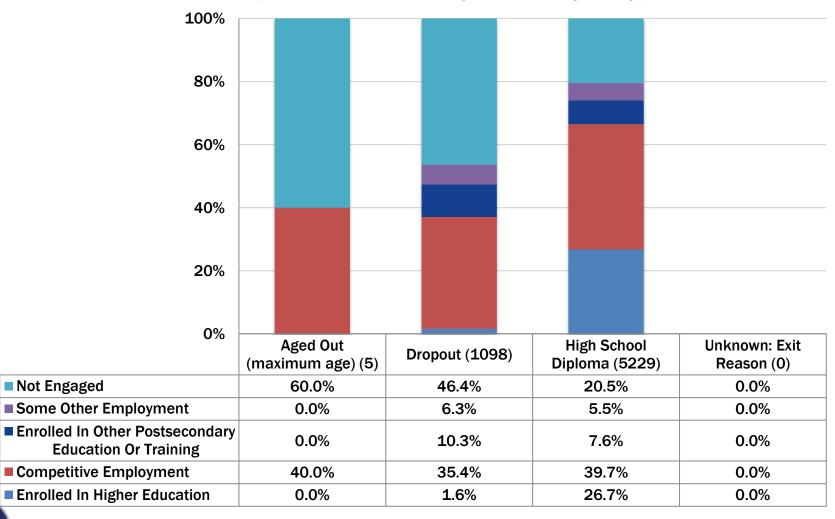
# **Gender Data**

#### **Arizona Respondents' Post-Secondary Outcomes by Gender**



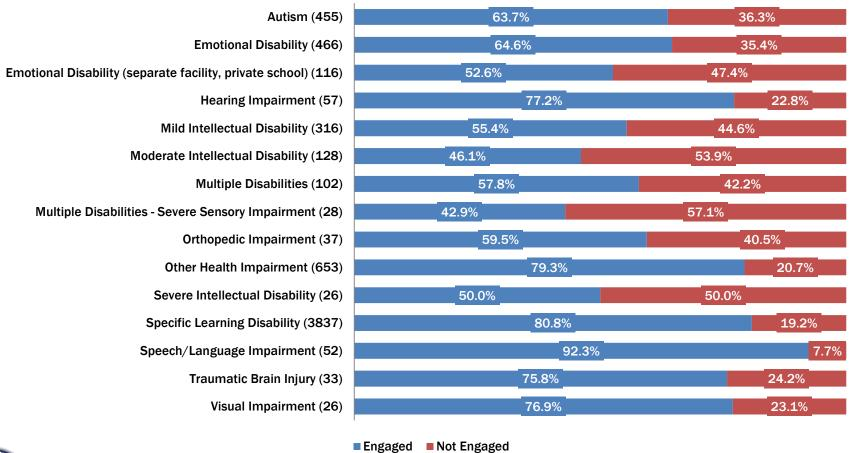
### **Exit Data**

#### **Arizona Respondents' Post-Secondary Outcomes by Exit Type**



### Disability Data (Extended Breakdown)

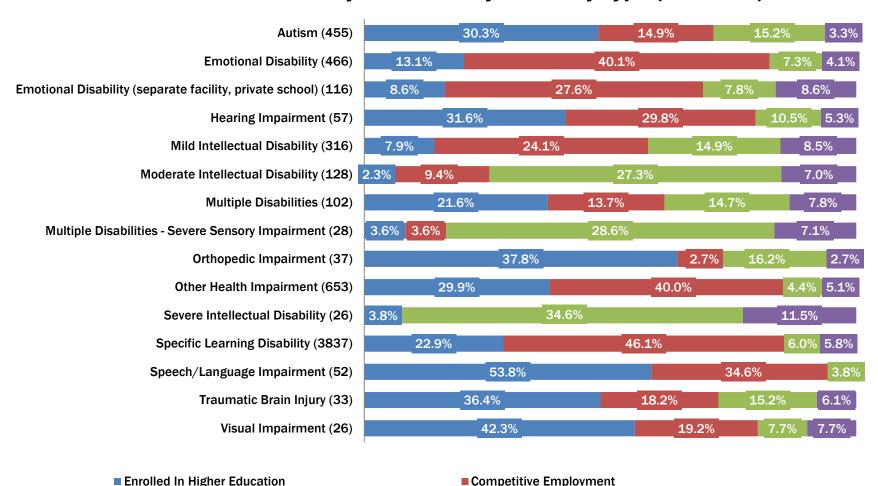
### Arizona Post-Secondary Outcomes by Disability Type Engaged vs Not Engaged (Extended)





### Disability Data (Extended Breakdown)

### **Arizona Post-Secondary Outcomes by Disability Type (Extended)**



■ Some Other Employment

Enrolled In Other Postsecondary Education Or Training

