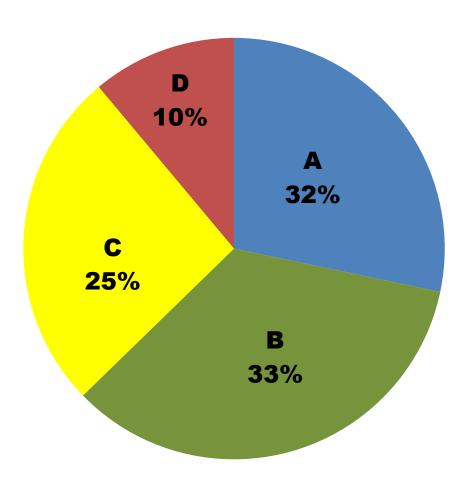


2014 A-F LETTER GRADES ARIZONA DEPARTMENT OF EDUCATION

2014 School Letter Grades*

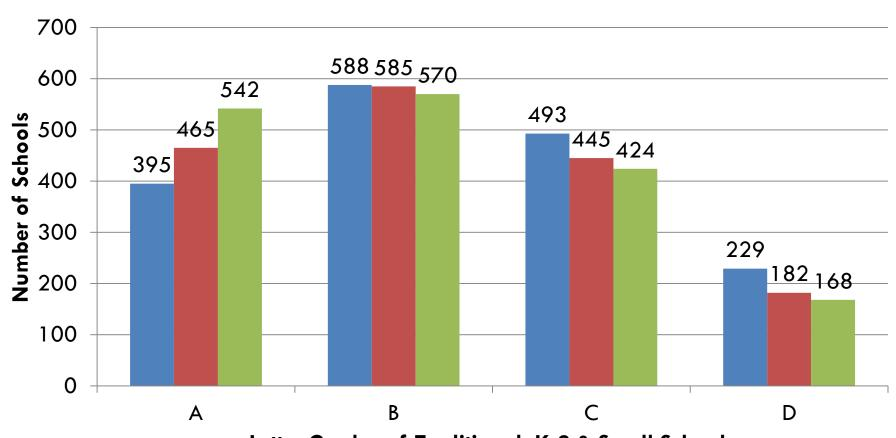




Three Years of Letter Grades



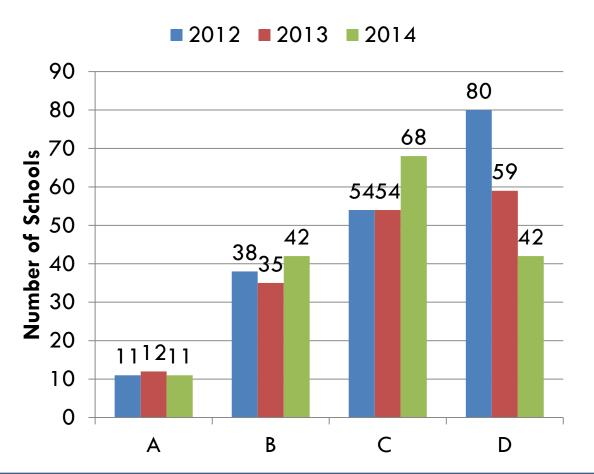




Letter Grades of Traditional, K-2 & Small Schools

Three Years of Letter Grades - Alternative Schools

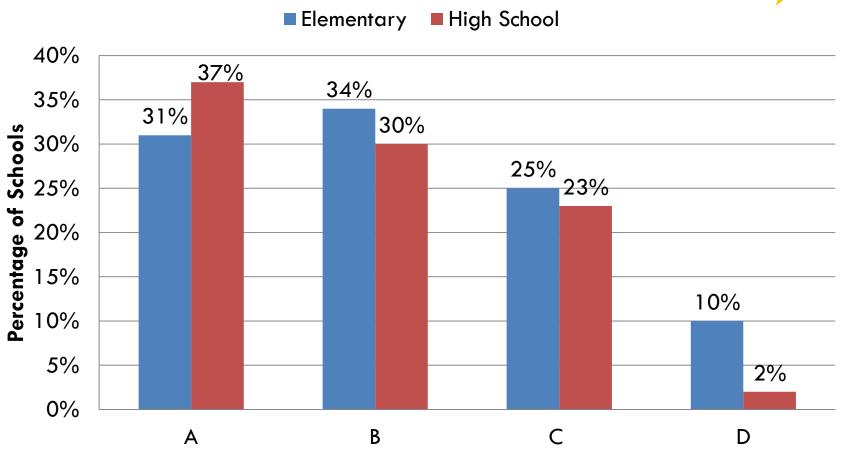




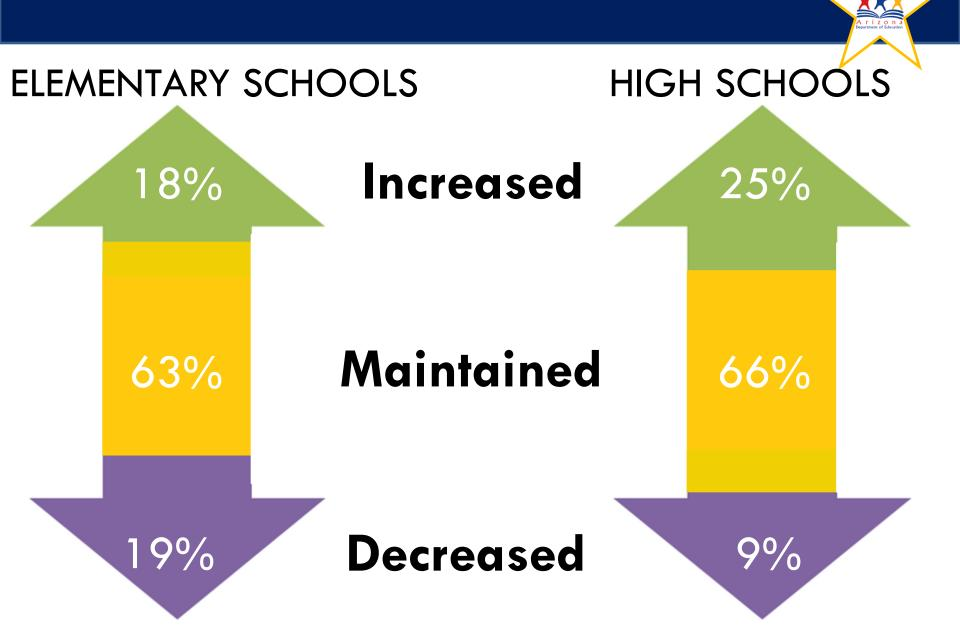
- 150 schools received alternative school status in 2014.
- Implementation of criteria to qualify for alternative school status may have lead to a reduced number of qualifying schools.

2014 Letter Grades: Elementary & High Schools

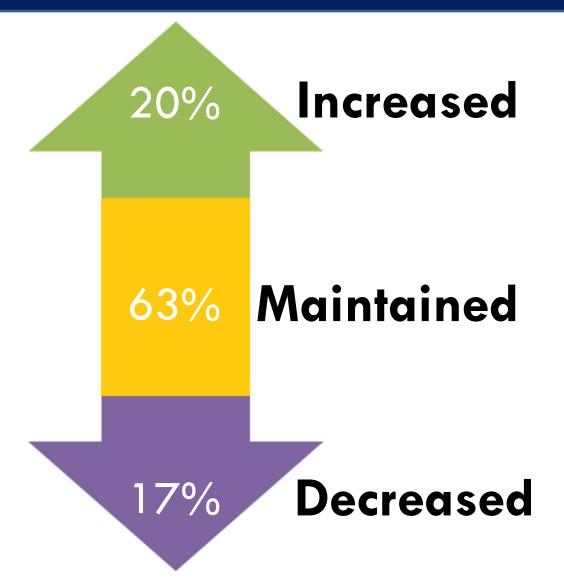




2014 Letter Grade Movement



2014 Letter Grade Movement – All Schools



2013 to 2014 Letter Grade Highlights



63% Maintained letter grades

302 Schools improved ONE letter grade

38 Schools improved TWO letter grades

Increase in Total Points



CCRI Graduation Rate

- Traditional high schools earned an average of five points over the prior year versus a one point gain for non-high schools.
- Alternative high schools earned an average of six points over the prior year.
 - 2014 is the first year a distribution based scale was not used to label alternative schools.

ELL Points

- 63% of eligible schools earned 3 ELL points which is a 21% gain over the prior year.
- Statewide reclassification increased from 24% to 30% in FY2014.

2013 to 2014 Average Change

	Percent Passing	Median Student Growth	Growth Points	Total Points
Alternative Schools	+1% point	+2	+2	+8
Traditional Non-High Schools	No Change	No Change	No Change	+2
Traditional High Schools	No Change	+1	No Change	+5
Statewide	No Change	No Change	No Change	+3

Struggling* Schools: 2014 Performance



31% improved ONE letter grade 11% improved TWO letter grades

57% Remained D or D-ALT

^{*} Over 110 schools received a D, D-ALT, and/or F Letter grade in 2012 and 2013.