AZELLA'S BEST KEPT SECRETS AND TEST TIPS

Marlene Johnston, Director of English Learner Assessments Gabriela Finn, English Learner Assessment Development Coordinator

We try to not have secrets.....

■ If we can record it ... we will.

- If we can put it on a Sample Test ... we will.
- If we can put it in the directions ... we will.
- If we can put it in the training ... we will.

Not all information is created equal.


Test Administrator Stuff

- All Universal Design Features
- Accommodations
- All features of TestNav
- Hardware function

Student Stuff

- Some Universal Design Features
- Some features of TestNav

Universal Design Features



Overlay colors, line reader masks, and magnifiers only work if the student is familiar with their use.

Use and practice these if appropriate, but do not encourage students to try them out during testing.

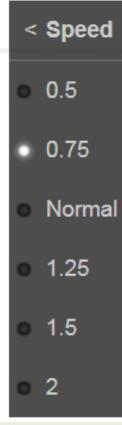
Universal Design Features

Speed of reading and volume controls are on

every page.

Be sure to have the volume on the computer turned up before starting the test. You can lower it during testing, but not raise it.





Accommodations

Contact ADE if accommodations are needed

Some students need special circumstances for accessing the questions or providing responses. ADE cannot authorize accommodations that invalidate the construct.

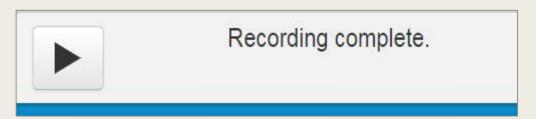
e.g. TA describing a picture used for a Speaking question

TestNav

Playback feature for Speaking Responses

The feature was intended for TAs to ensure responses were being recorded and sound quality was good. Students should use this feature but if students listen to their responses "just for fun" it can add unnecessary time to the test session.





Audio Recordings will Return to One Time Through for Spring Reassessment

We observed students using the listening to the audio recordings multiple times. They will not be able to do this for Spring Reassessment. For Speaking we observed that they were also using their scratch paper to transcribe every word to later read as their response. Clever. However, this will no longer be possible.

Placement remains unchanged through May 2019.

Hardware Function

Know your headset and computer input/output defaults



You want your students' responses to be captured through the external headset microphone – not the internal microphone on the computer. Also, know if there is a mute button on the headset that students can accidently engage.

Include IT Notes on the Headset?

(I do.)



Red light flashes on mute!

Duct Tape on the Mute Button?



Sample Tests are NOT a Secret

(but you would think they are!)

AZELLA

The Arizona English Language Learner Assessment (AZELLA) is a standards-based assessment that meets both state and reassessment purposes. Students who have been identified as second language learners on the Home Language Survey to Students who have been placed into an English language learner program will also take the AZELLA reassessment once purposes to help ensure success after their move into a mainstream classroom.

General Information

Resources & Sample Tests

Contact Information

ALTELLA

- SPEAKING Rubrics for Stages I-V (PDF)
- WRITING Rubric for Stages I-V (PDF)
- Introduction to the Stages III-V Sample Tests (PP)
- · Introduction to the Stages I-III Anchor Sets (PP)
- Introduction to the Stages IV-V Anchor Sets (PP)
- ▶ Stage I Sample Test
- ▶ Stage II Sample Test
- ▼ Stage III Sample Test

Online Sample Test

- Online Sample Test You need to download the TestNav application to your computer or electronic device. Once this has been downloaded and set-up, open the application and then select the Mic Check & Sample Tests link. A Username and Password is not required for the Online Sample Test.
- User's Guide

Finding the Online Sample Tests

▼ Stage III Sample Test

Online Sample Test

- Online Sample Test You need to download the TestNav application to your computer or electronic device. Once this has been downloaded and set-up, open the application and then select the Mic Check & Sample Tests link. A Username and Password is not required for the Online Sample Test.
- User's Guide

Everything You

Need to Know

About Online

Sample Tests

■ Playback feature to match Reassessment ... soon



Stage III AZELLA Online Sample Test User's Guide





Notes from Accountability

EL Amendment process

- Do not use the Reassessment Test as a Placement Test.
- Make sure that students with concurrent enrollments get tested.
- Be sure students who transfer schools/districts during the Spring Reassessment test window complete testing.

Notes from Security

- During the scoring process data is collected on changed multiple choice responses. If a great many items go from wrong to right, we can tell.
- Applies to both paper-pencil and online.



Call Pearson

Pearson Customer Support

60 out of 80 incidents were for PearsonAccess^{next} Navigation Assistance

Program Report: Arizona-Azella Survey Use Only Customer Service Survey Results 08/29/2018 - 09/05/2018

Question	Exceeded Expectation	Met Expectation	Did Not Meet Expectation	Left Blank	Count
Timeliness	100% (7)	0% (0)	0% (0)	0% (0)	7
Confidence/Question Answered	100% (7)	0% (0)	0% (0)	0% (0)	7
Overall Satisfaction	100% (7)	0% (0)	0% (0)	0% (0)	7

WHAT'S AHEAD?

New for Stages III – V Listening Passages Paired with Reading Passages

- Common subject, but questions still measure separate domains. You can't answer the Listening question based on the Reading passage or the Reading based on the Listening.
- Listening passages and questions are included on the Reading test. (about 3 Listening questions on Spring 2019 Reassessment.)
- Reading test a little longer.
- Listening test a little shorter.
- Be sure to always test Listening first.

Guidance Document on ELs with Disabilities

- Purpose and Overview of the Guide
- Laws and Legislation
- Identification and English Language Proficiency Assessment
- Delivery of Services
- IEP Development and Programming Decisions
- Exit Criteria
- The Importance of Collaboration
- Assessing ELs with Disabilities on AzMERIT and AIMS
 Science

Lithocodes for Spring 2019 Reassessment Stages I & II

- Similar to Stage II Placement Testing Lithocodes will be assigned through PearsonAccess^{next}
- Test roster reports will include lithocodes
- One use only per lithocode
- Reduce and resolve lithocode errors early
- More completed tests
- Improves monitoring of test status completed tests show up in PAN within an hour

The Importance of Accurate Data

■ Students will be pre-registered in PearsonAccess^{next} based on AZEDs and labels printed and Lithocodes pre-assigned

QUESTION

- One student data upload or two? (now mid- November & January 2)
 - November?
 - December?
 - January 8? (implies receiving materials later)
- Check your own participation counts or trust us?

Thank you for coming today.

Marlene Johnston - Director of EL Assessments

Marlene.Johnston@azed.gov

Brenda Wright – AZELLA State Test Coordinator

Brenda.Wright@azed.gov

Gabriela Finn – English Learner Assessment Development Coordinator

Gabriela.Finn@azed.gov

Questions?

A Short Musical Diversion

https://www.youtube.com/watch?v=t8zhp699FXg&list=RDt8zhp699FXg&index=7

