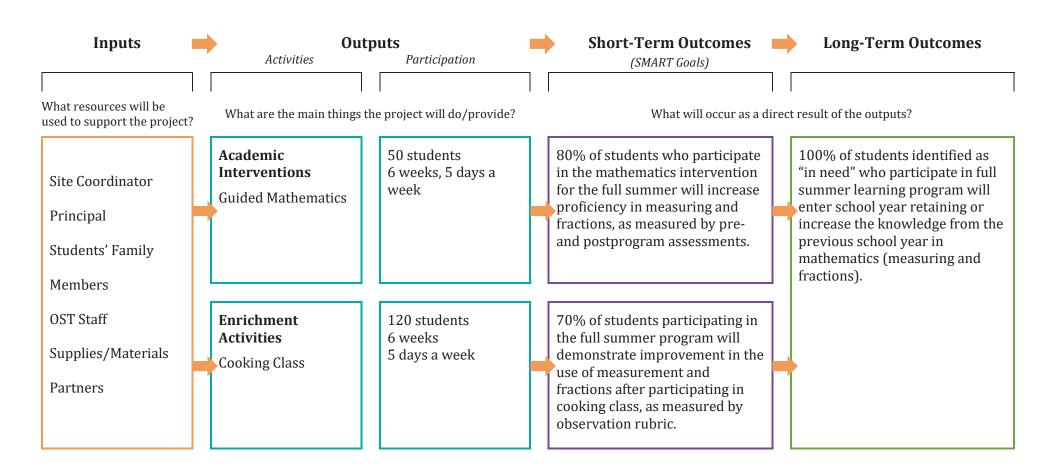


Logic Model

Use the examples in the first table below to guide how you complete the outcomes for College and Career Readiness and Family Engagement in the second table. Remember to keep your priorities in mind (mission, vision, values, mandates, resources, local dynamics, collaborators and competitors).

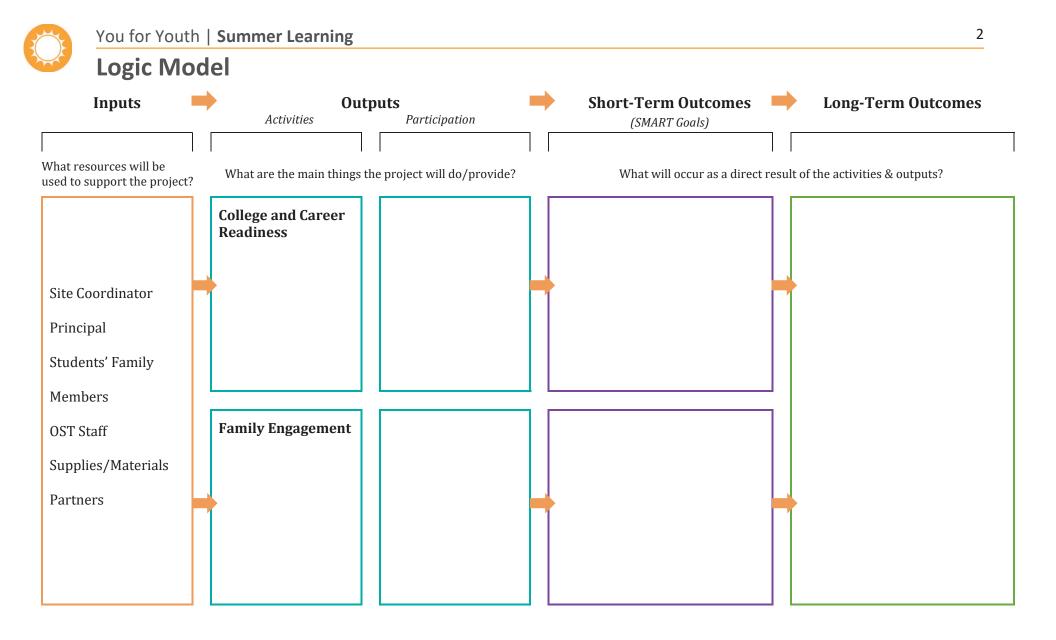
Once you've completed your logic model, you can use it monitor your program implementation. Be sure to do the following: (1) Keep it focused, (2) collect all necessary data, (3) analyze and interpret the data, and (4) provide your final report.





This resource is in the public domain. Authorization to reproduce it in whole or part is granted. This resource was funded by the U.S. Department of Education in 2016 under contract number ED-ESE-14-D-0008. The views expressed here are not necessarily those of the Department or the contractor. Learn more about professional development planning and 21st CCLC learning at https://y4y.ed.gov.

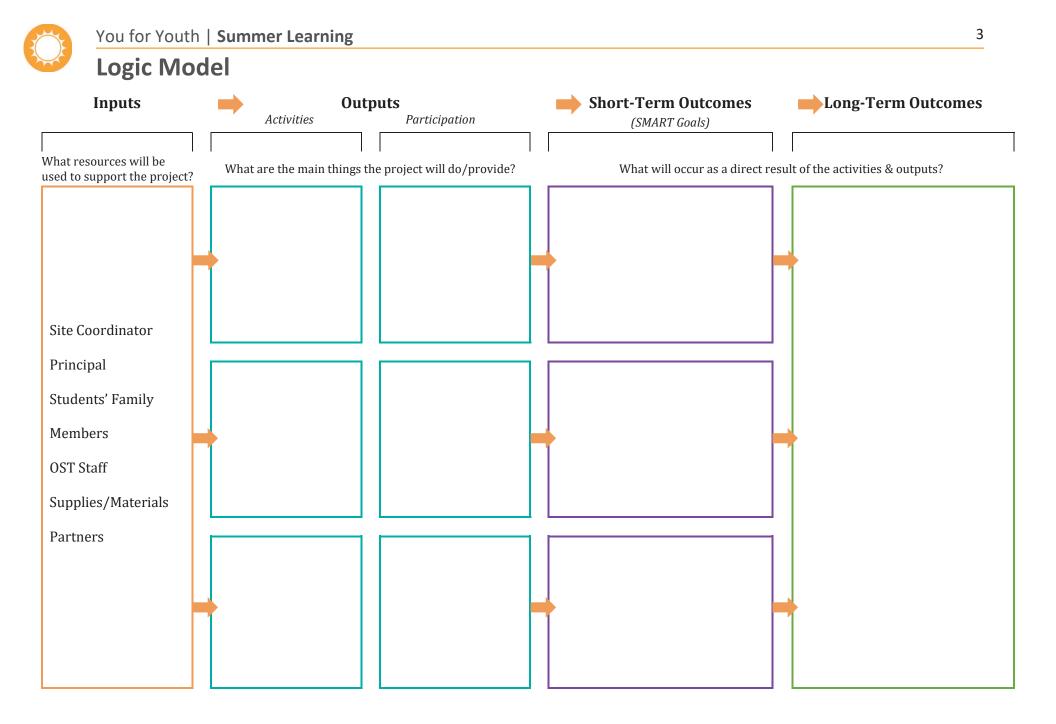






This resource is in the public domain. Authorization to reproduce it in whole or part is granted. This resource was funded by the U.S. Department of Education in 2016 under contract number ED-ESE-14-D-0008. The views expressed here are not necessarily those of the Department or the contractor. Learn more about professional development planning and 21st CCLC learning at https://y4y.ed.gov.







This resource is in the public domain. Authorization to reproduce it in whole or part is granted. This resource was funded by the U.S. Department of Education in 2016 under contract number ED-ESE-14-D-0008. The views expressed here are not necessarily those of the Department or the contractor. Learn more about professional development planning and 21st CCLC learning at https://y4y.ed.gov.

